



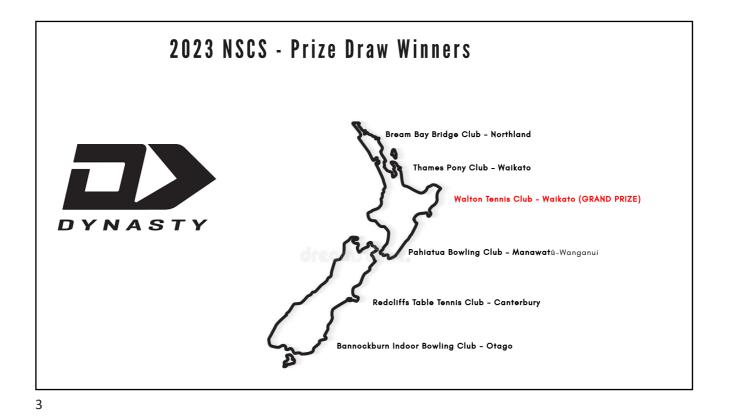


- Complements individual-level data with this focus on clubs as "organizational entities"
- Wider "insights landscape"









TODAY

<u> PART 1</u>

• Membership, Governance, Finances, W & G

<u>PART 2</u>

• Schools x Club Intersection

<u>PART 3</u>

• Disability

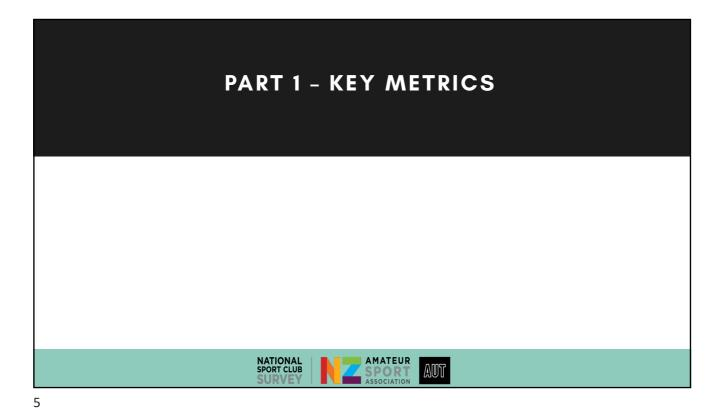
<u>PART 4</u>

• Integrity

<u>PART 5</u>

Casualisation





NEW ZEALAND 2023204Auckland North361Auckland Central/East353Auckland Central/East353Auckland Central/East353Auckland South227Wellington172Canterbury203Southland89NEW ZEALAND 2022203Auckland North389Auckland North389Auckland South161Auckland Central/East389Auckland South516Canterbury165Canterbury165Auckland North293Auckland South516Canterbury165Auckland North293Auckland North293Auckland South114NEW ZEALAND 2021200Auckland South212Auckland South248Wellington143Canterbury167Southland143NEW ZEALAND 2020176NEW ZEALAND 2019190NEW ZEALAND 2018200	W ZEALAND 2023 204 Auckland North 361 Auckland West 202 Auckland Central/East 353 Auckland South 227 Wellington 1772 Canterbury 203 Southland 89 W ZEALAND 2022 203 Auckland North 389 Auckland North 389 Auckland Vest 161 Auckland South 516 Wellington 168 Canterbury 165 Southland 114 W ZEALAND 2021 200 Auckland North 293 Auckland North 293 Auckland North 211 Southland 114 W ZEALAND 2021 200 Auckland North 293 Auckland North 293 Auckland North 293 Auckland North 293 Auckland South 212 Auckland South 248 Wellington 143 Canterbury 167 Southland 143 Canterbury 167 Southland 143 Canterbury 167 Southland 143
Auckland North361Auckland West202Auckland Central/East353Auckland South227Wellington172Canterbury203Southland89NEW ZEALAND 2022203Auckland North389Auckland Central/East389Auckland Central/East389Auckland Central/East389Auckland South516Wellington168Canterbury165Southland114NEW ZEALAND 2021200Auckland North293Auckland North293Auckland Central/East415Auckland Central/East415Auckland Central/East415Auckland Central/East415Auckland South248Wellington143Canterbury167Southland114NEW ZEALAND 2020176NEW ZEALAND 2019190	Auckland North361Auckland West202Auckland Central/East353Auckland South227Wellington172Canterbury203Southland89W ZEALAND 2022203Auckland North389Auckland West161Auckland Central/East389Auckland Central/East389Auckland South516Wellington168Canterbury165Southland114W ZEALAND 2021200Auckland North293Auckland North293Auckland South114W ZEALAND 2021200Auckland West212Auckland Central/East415Auckland South248Wellington143Canterbury167Southland143W ZEALAND 2020176
Auckland West202Auckland Central/East353Auckland South227Wellington172Canterbury203Southland89NEW ZEALAND 2022203Auckland North389Auckland West161Auckland Central/East389Auckland South516Wellington168Canterbury165Auckland North293Auckland North293Auckland North293Auckland North293Auckland West212Auckland South212Auckland South248Wellington143Canterbury167Southland143NEW ZEALAND 2020176NEW ZEALAND 2020176NEW ZEALAND 2019190	Auckland West202Auckland Central/East353Auckland South227Wellington172Canterbury203Southland89W ZEALAND 2022203Auckland North389Auckland West161Auckland Central/East389Auckland Central/East389Auckland South516Wellington168Canterbury165Southland114W ZEALAND 2021200Auckland North293Auckland West212Auckland West212Auckland West212Auckland South248Wellington143Canterbury167Southland143Waterbury167Southland143Canterbury167Southland143W ZEALAND 2020176
Auckland Central/East353Auckland South227Wellington172Canterbury203Southland89NEW ZEALAND 2022203Auckland North389Auckland Central/East389Auckland Central/East389Auckland South516Wellington168Canterbury165Southland114NEW ZEALAND 2021200Auckland North293Auckland North293Auckland West212Auckland West212Auckland South248Auckland South248Wellington143Canterbury167Southland143NEW ZEALAND 2020176NEW ZEALAND 2019190	Auckland Central/East353Auckland South227Wellington172Canterbury203Southland89W ZEALAND 2022203Auckland North389Auckland West161Auckland Central/East389Auckland South516Wellington168Canterbury165Southland114W ZEALAND 2021200W ZEALAND 2021200Auckland North293Auckland North293Auckland South212Auckland South248W ZEALAND 2021248Wellington143Canterbury167Southland143Canterbury167Southland143W ZEALAND 2020176
Auckland South227Wellington172Canterbury203Southland89NEW ZEALAND 2022203Auckland North389Auckland Vest161Auckland Central/East389Auckland South516Wellington168Canterbury165Southland114NEW ZEALAND 2021200Auckland North293Auckland North293Auckland West2112Auckland West2112Auckland South248Wellington143Canterbury167Southland143NEW ZEALAND 2020176NEW ZEALAND 2019190	Auckland South 227 Wellington 172 Canterbury 203 Southland 89 W ZEALAND 2022 203 Auckland North 389 Auckland Central/East 389 Auckland South 516 W ZEALAND 2021 200 Auckland South 516 Canterbury 165 Southland 114 W ZEALAND 2021 200 Auckland North 293 Auckland North 293 Auckland North 293 Auckland South 212 Auckland South 248 Wellington 143 Canterbury 167 Southland 143 Canterbury 167 Southland 143 Wellington 143 W ZEALAND 2020 176
Wellington172Canterbury203Southland89NEW ZEALAND 2022203Auckland North389Auckland West161Auckland Central/East389Auckland South516Wellington168Canterbury165Southland114NEW ZEALAND 2021200Auckland North293Auckland North293Auckland West212Auckland West212Auckland South248Wellington143Canterbury167Southland143Canterbury167Southland143Canterbury167Southland143NEW ZEALAND 2020176NEW ZEALAND 2019190	Wellington 172 Canterbury 203 Southland 89 W ZEALAND 2022 203 Auckland North 389 Auckland Central/East 389 Auckland South 516 Wellington 168 Canterbury 165 Southland 114 WZEALAND 2021 200 Auckland North 293 Auckland North 293 Auckland North 200 Auckland West 212 Auckland West 212 Auckland South 248 Wellington 143 Canterbury 167 Southland 143 Canterbury 167 Southland 143 WZEALAND 2020 176
Canterbury203Southland89NEW ZEALAND 2022203Auckland North389Auckland West161Auckland Central/East389Auckland South516Wellington168Canterbury165Southland114NEW ZEALAND 2021200Auckland Central/East212Auckland North293Auckland Central/East415Auckland Central/East415Auckland South248Wellington143Canterbury167Southland114NEW ZEALAND 2020176NEW ZEALAND 2019190	Canterbury203Southland89Southland203Auckland North389Auckland West161Auckland Central/East389Auckland South516Wellington168Canterbury165Southland114WZEALAND 2021200Auckland West212Auckland West212Auckland West213Auckland South248Wellington143Canterbury167Southland143Canterbury167Southland143WZEALAND 2020176
Canterbury203Southland89NEW ZEALAND 2022203Auckland North389Auckland West161Auckland Central/East389Auckland South516Wellington168Canterbury165Southland1114NEW ZEALAND 2021200Auckland North293Auckland West212Auckland West212Auckland West212Auckland South248Wellington143Canterbury167Southland114NEW ZEALAND 2020176NEW ZEALAND 2019190	Canterbury203Southland89W ZEALAND 2022203Auckland North389Auckland West161Auckland Central/East389Auckland South516Wellington168Canterbury165Southland114W ZEALAND 2021200Auckland West212Auckland West212Auckland West213Auckland South248Wellington143Canterbury167Southland143W ZEALAND 2020176
Southland89NEW ZEALAND 2022203Auckland North389Auckland West161Auckland Central/East389Auckland South516Wellington168Canterbury165Southland114NEW ZEALAND 2021200Auckland Central/East415Auckland North293Auckland West212Auckland Central/East415Auckland South248Wellington143Canterbury167Southland143NEW ZEALAND 2020176NEW ZEALAND 2019190	Southland 89 W ZEALAND 2022 203 Auckland North 389 Auckland West 161 Auckland Central/East 389 Auckland South 516 Wellington 168 Canterbury 165 Southland 114 W ZEALAND 2021 200 Auckland North 293 Auckland West 212 Auckland West 212 Auckland South 248 Wellington 143 Canterbury 167 Southland 143 W ZEALAND 2020 176
NEW ZEALAND 2022 203 Auckland North 389 Auckland West 161 Auckland Central/East 389 Auckland Central/East 389 Auckland South 516 Wellington 168 Canterbury 165 Southland 114 NEW ZEALAND 2021 200 Auckland North 293 Auckland West 212 Auckland West 212 Auckland South 248 Wellington 143 Canterbury 167 Southland 143 NEW ZEALAND 2020 176 NEW ZEALAND 2019 190	W ZEALAND 2022 203 Auckland North 389 Auckland West 161 Auckland Central/East 389 Auckland South 516 Wellington 168 Canterbury 165 Southland 114 W ZEALAND 2021 200 Auckland North 293 Auckland North 293 Auckland North 293 Auckland South 212 Auckland South 248 Wellington 143 Canterbury 167 Southland 143 W ZEALAND 2020 176
Auckland North 389 Auckland West 161 Auckland Central/East 389 Auckland South 516 Wellington 168 Canterbury 165 Southland 114 NEW ZEALAND 2021 200 Auckland North 293 Auckland West 212 Auckland Central/East 415 Auckland South 248 Wellington 143 Canterbury 167 Southland 143 NEW ZEALAND 2020 176 NEW ZEALAND 2019 190	Auckland North 389 Auckland West 161 Auckland Central/East 389 Auckland South 516 Wellington 168 Canterbury 165 Southland 114 W ZEALAND 2021 200 Auckland North 293 Auckland North 293 Auckland South 212 Auckland Central/East 415 Auckland South 248 Wellington 143 Canterbury 167 Southland 143
Auckland West 161 Auckland Central/East 389 Auckland South 516 Wellington 168 Canterbury 165 Southland 114 NEW ZEALAND 2021 200 Auckland North 293 Auckland West 212 Auckland Central/East 415 Auckland Central/East 415 Auckland South 248 Wellington 143 Canterbury 167 Southland 143 NEW ZEALAND 2020 176 NEW ZEALAND 2019 190	Auckland West 161 Auckland Central/East 389 Auckland South 516 Wellington 168 Canterbury 165 Southland 114 W ZEALAND 2021 200 Auckland North 293 Auckland West 212 Auckland West 212 Auckland South 248 Wellington 143 Canterbury 167 Southland 143 Canterbury 163
Auckland Central/East 389 Auckland South 516 Wellington 168 Canterbury 165 Southland 114 NEW ZEALAND 2021 200 Auckland North 293 Auckland Central/East 212 Auckland Central/East 415 Auckland Central/East 415 Southland 144 NEW ZEALAND 2020 176 NEW ZEALAND 2019 190	Auckland Central/East 389 Auckland South 516 Wellington 168 Canterbury 165 Southland 114 W ZEALAND 2021 200 Auckland North 293 Auckland West 212 Auckland Central/East 415 Auckland South 248 Wellington 143 Canterbury 167 Southland 143
Auckland South 516 Wellington 168 Canterbury 165 Southland 114 NEW ZEALAND 2021 200 Auckland North 293 Auckland Central/East 212 Auckland Central/East 415 Auckland South 248 Wellington 143 Canterbury 167 Southland 143 NEW ZEALAND 2020 176 NEW ZEALAND 2019 190	Auckland South 516 Wellington 168 Canterbury 165 Southland 114 W ZEALAND 2021 200 Auckland North 293 Auckland West 212 Auckland Central/East 415 Auckland South 248 Wellington 143 Canterbury 167 Southland 143 W ZEALAND 2020 176
Wellington168Canterbury165Southland114NEW ZEALAND 2021200Auckland North293Auckland West212Auckland Central/East415Auckland South248Wellington143Canterbury167Southland143NEW ZEALAND 2020176NEW ZEALAND 2019190	Wellington 168 Canterbury 165 Southland 114 W ZEALAND 2021 200 Auckland North 293 Auckland West 212 Auckland Central/East 415 Auckland South 248 Wellington 143 Canterbury 167 Southland 143 Wellington 143 Canterbury 167 Southland 143
Canterbury165Southland114NEW ZEALAND 2021200Auckland North293Auckland West212Auckland Central/East415Auckland South248Wellington143Canterbury167Southland143NEW ZEALAND 2020176NEW ZEALAND 2019190	Canterbury165Southland114Southland114W ZEALAND 2021200Auckland North293Auckland West212Auckland Central/East415Auckland South248Wellington143Canterbury167Southland143W ZEALAND 2020176
Southland 114 NEW ZEALAND 2021 200 Auckland North 293 Auckland West 212 Auckland Central/East 415 Auckland South 248 Wellington 143 Canterbury 167 Southland 143 NEW ZEALAND 2020 176 NEW ZEALAND 2019 190	Southland 114 W ZEALAND 2021 200 Auckland North 293 Auckland West 212 Auckland Central/East 415 Auckland South 248 Wellington 143 Canterbury 167 Southland 143 W ZEALAND 2020 176
NEW ZEALAND 2021 200 Auckland North 293 Auckland West 212 Auckland Central/East 415 Auckland South 248 Wellington 143 Canterbury 167 Southland 143 NEW ZEALAND 2020 176 NEW ZEALAND 2019 190	W ZEALAND 2021 200 Auckland North 293 Auckland West 212 Auckland Central/East 415 Auckland South 248 Wellington 143 Canterbury 167 Southland 143 W ZEALAND 2020 176
Auckland North293Auckland West212Auckland Central/East415Auckland South248Wellington143Canterbury167Southland143NEW ZEALAND 2020176NEW ZEALAND 2019190	Auckland North 293 Auckland West 212 Auckland Central/East 415 Auckland South 248 Wellington 143 Canterbury 167 Southland 143 W ZEALAND 2020 176
Auckland West 212 Auckland Central/East 415 Auckland South 248 Wellington 143 Canterbury 167 Southland 143 NEW ZEALAND 2020 176 NEW ZEALAND 2019 190	Auckland West 212 Auckland Central/East 415 Auckland South 248 Wellington 143 Canterbury 167 Southland 143 W ZEALAND 2020 176
Auckland Central/East 415 Auckland South 248 Wellington 143 Canterbury 167 Southland 143 NEW ZEALAND 2020 176 NEW ZEALAND 2019 190	Auckland Central/East 415 Auckland South 248 Wellington 143 Canterbury 167 Southland 143 W ZEALAND 2020 176
Auckland South 248 Wellington 143 Canterbury 167 Southland 143 NEW ZEALAND 2020 176 NEW ZEALAND 2019 190	Auckland South 248 Wellington 143 Canterbury 167 Southland 143 W ZEALAND 2020 176
Wellington 143 Canterbury 167 Southland 143 NEW ZEALAND 2020 176 NEW ZEALAND 2019 190	Wellington 143 Canterbury 167 Southland 143 W ZEALAND 2020 176
Canterbury 167 Southland 143 NEW ZEALAND 2020 176 NEW ZEALAND 2019 190	Canterbury 167 Southland 143 W ZEALAND 2020 176
Southland 143 NEW ZEALAND 2020 176 NEW ZEALAND 2019 190	Southland 143 W ZEALAND 2020 176
NEW ZEALAND 2020 176 NEW ZEALAND 2019 190	W ZEALAND 2020 176
NEW ZEALAND 2019 190	
NEW ZEALAND 2018 200	
	W ZEALAND 2018 200

Financial Health of Club	Losing Money
NEW ZEALAND 2023	8%
Auckland North	7%
Auckland West	10%
Auckland Central/East	10%
Auckland South	22%
Wellington	3%
Canterbury	8%
Southland	12%
NEW ZEALAND 2022	10%
Southland	
Auckland North	20%
Auckland West	5%
Auckland Central/East	10%
Auckland South	5%
Wellington	13%
Canterbury	14%
Southland	8%
NEW ZEALAND 2021	6%
Auckland North	14%
	=0/
Auckland West	5%
Auckland West Auckland Central/East	5% 10%
Auckland Central/East	10%
Auckland Central/East Auckland South	10% 11%
Auckland Central/East Auckland South Wellington	10% 11% 4%
Auckland Central/East Auckland South Wellington Canterbury	10% 11% 4% 3%
Auckland Central/East Auckland South Wellington Canterbury Southland	10% 11% 4% 3% 12%

Club Board/Committee	Females
NEW ZEALAND 2023	48%
Auckland North	39%
Auckland West	35%
Auckland Central/East	43%
Auckland South	55%
Wellington	47%
Canterbury	44%
Southland	79%
NEW ZEALAND 2022	44%
Auckland North	49%
Auckland West	52%
Auckland Central/East	38%
Auckland South	44%
Wellington	43%
Canterbury	41%
Southland	45%
NEW ZEALAND 2021	49%
Auckland North	47%
Auckland West	57%
Auckland Central/East	38%
Auckland South	46%
Wellington	46%
Canterbury	45%
Southland	49%
NEW ZEALAND 2020	44%
NEW ZEALAND 2019	44%

NATIONAL SPORT CLUB SURVEY

Club Board/Committee	Under 30
NEW ZEALAND 2023	8%
Auckland North	7%
Auckland West	14%
Auckland Central/East	7%
Auckland South	8%
Wellington	6%
Canterbury	7%
Southland	3%
NEW ZEALAND 2022	9%
Auckland North	10%
Auckland West	9%
Auckland Central/East	9%
Auckland South	9%
Wellington	13%
Canterbury	7%
Southland	5%
IEW ZEALAND 2021	8%
Auckland North	11%
	8%
Auckland West	
Auckland West Auckland Central/East	6%
	6% 5%
Auckland Central/East	
Auckland Central/East Auckland South	5%
Auckland Central/East Auckland South Wellington	5% 8%
Auckland Central/East Auckland South Wellington Canterbury	5% 8% 9%

Chair Tenure	Less than 1 Year	1-2 Years	3-5 Years	5 Years +
NEW ZEALAND 2023	19%	27%	27%	26%
NEW ZEALAND 2022	20%	27%	26%	27%
NEW ZEALAND 2021	16%	30%	27%	26%
Tennis 2023				41%
Netball 2023				53%
Rugby 2023				15%
Football 2023				22%
Cricket 2023				40%
Cricket 2021				66%

Board Chair F	emales
NEW ZEALAND 2023	30%
Auckland North	31%
Auckland West	26%
Auckland Central/East	31%
Auckland South	26%
Wellington	31%
	29%
Canterbury Southland	
NEW ZEALAND 2022	24% 29%
Auckland North	33%
Auckland West	45%
Auckland Central/East	26%
Auckland South	33%
Wellington	27%
Canterbury	26%
Southland	24%
	31%
NEW ZEALAND 2021	
Auckland North	31%
Auckland North Auckland West	31% 45%
Auckland North Auckland West Auckland Central/East	31%
Auckland North Auckland West	31% 45%
Auckland North Auckland West Auckland Central/East	31% 45% 26%
Auckland North Auckland West Auckland Central/East Auckland South	31% 45% 26% 28%

PART 2 - SCHOOLS x CLUB INTERSECTION

NATIONAL SPORT CLUB SURVEY

NEW ZEALAND 2023	65%	
Auckland North	60%	
Auckland West	70%	
Auckland Central/East	83%	Almost 80% of
Auckland South	74%	
Wellington	60%	schools that <u>do not</u>
Canterbury	65%	engage with
Southland	62%	schools SEE VALUE
Paid Admin	89%	
TEAM SPORTS	83%	in engaging in
INDIVIDUAL SPORTS	58%	future.
Outdoor Bowls	54%	
Golf	69%	
Rugby	90%	
Tennis	80%	
CLUBS THAT ENGAGE	CLUBS THAT DON'T ENGAGE	
= 262 Members	= 113 Members	

How Engage?		
FACILITIES		
School(s) use club facilities	38%	
Club uses school facilities	16%	
Club given equipment to school	19%	
COACHES		
Provides Coaches	29%	
Provides Officials	18%	
Trains coaches	8%	
Trains officials	5%	
RECRUITMENT		
Recruits from school	32%	
Recruits school leavers	10%	
Have-a-go days	25%	
Promotes to school	34%	
PROGRAMS/COMPS		
School enters teams	16%	
Coordinate schedules	14%	
Runs sessions as part of curriculum	11%	
Runs sessions NOT part of curriculum	14%	
Academy programmes	11%	
Kiwisport	6%	
	aut	



Two key themes:

- 1. Recruitment/promotion
- 2. Providing opportunities

Almost all responses related in some way to recruiting members, future members, new members, younger members, promoting our sport. "There would be value in having partnerships with schools so that resources could be shared, and efforts coordinated, and so that when children leave school, they already have an association with a club making it easier to continue to play or move into coaching, managing or administrative roles." (Netball club, Wellington)

> "Source of new members, promotion of tennis in general." (Tennis club, North Harbour)



Barriers

Very similar themes from clubs that <u>do</u> or <u>do not</u> engage with schools.

Two key themes:

- 1. Lack of interest or response from schools.
- 2. Lack of time or resources for the clubs

"Short of time. Heavy reliance on a small and same number of people in the club" (Hockey Club, Hawkes Bay)

"Only engaged with school sports teachers once and reception was not warmly encouraged.... suggested that it be left to individuals to choose sports outside of school hours."

(Croquet Club, Otago)





PART 3 -DISABILITY SPORT AND COMMUNITY CLUBS

29% of clubs ask members about physical or

INTELLECTUAL

IMPAIRMENT

55%

OF CLUBS HAVE TAKEN STEPS TO INCLUDE DISABLED SPORT PARTICIPANTS IN THEIR CLUB.

> NATIONAL SPORT CLUB



AUT

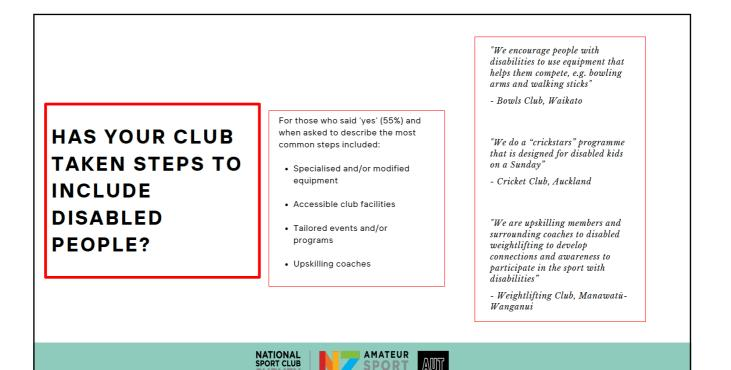
AMATEUR

ASSOCIATIO

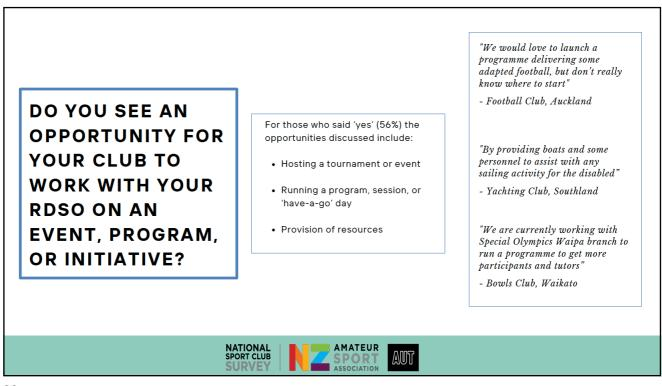
OF CLUB BOARDS DISCUSS MATTERS RELATED TO DISABILITY SPORT RARELY OR NOT AT ALL





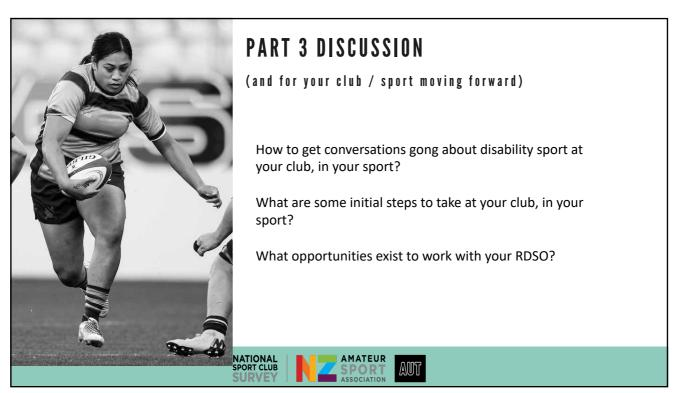


AUT

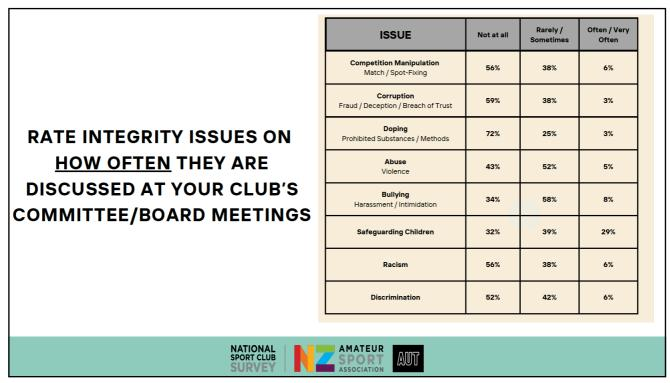


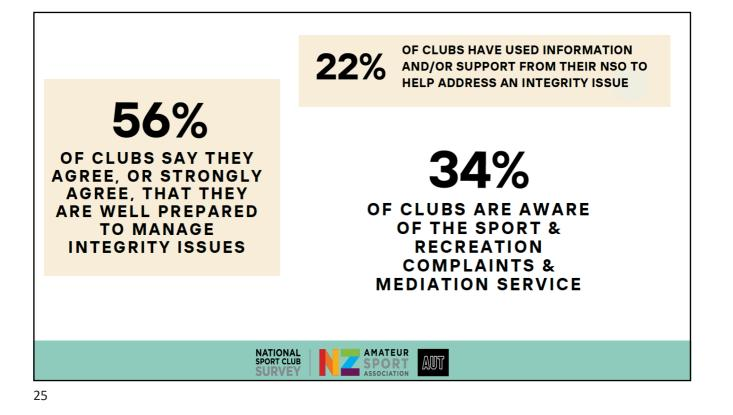














HOW WOULD YOUR CLUB MANAGE AN INTEGRITY ISSUE OR COMPLAINT IF IT WERE TO BE RAISED TO THE BOARD/COMMITTEE?

PRINCIPLES	REFERENCES
Case by Case	31
Fairly	15
Quickly	17
Discrete	34
Open - Transparent	27

PROCESSES	REFERENCES
Committee Action	207
Chair - President Action	26
Sub-Committee/Officer Action	48
Discussion - People Involved	82
Discussion - All Members	4
Special General Meeting	2
Follows Policies / Laws	110
Written Complaints	10
Investigate	51
Mediate	19
Report Back	19
Appeals	2
Seek Advice / Help	89

EXTERNAL ACTORS	REFERENCES
National Body	72
Regional Body	45
Sport NZ	4
SRCMS	6
Other Externals (RST, Police, Independent Expertise)	30

NATIONAL SPORT CLUB SURVEY

27



PART 4 DISCUSSION

(and for your club / sport moving forward)

What are the key integrity issues in your sport at community level?

AMATEUR

What does a safe environment look like in your sport, such that integrity issues can be raised and resolved?

AUT

PART 5 - CASUALISATION
This theme in the 2023 NSCS captures casual participants and/or "pay to play" participants (i.e., <u>not</u> regular members/participants paying annually, montly, bi-weely etc.).
This does <u>not include i</u> ndividuals/groups who hire or use facilities for other purposes (e.g., functions, meetings, weddings etc.).
NATIONAL SPORT CLUB SURVEY AMATEUR AND AND

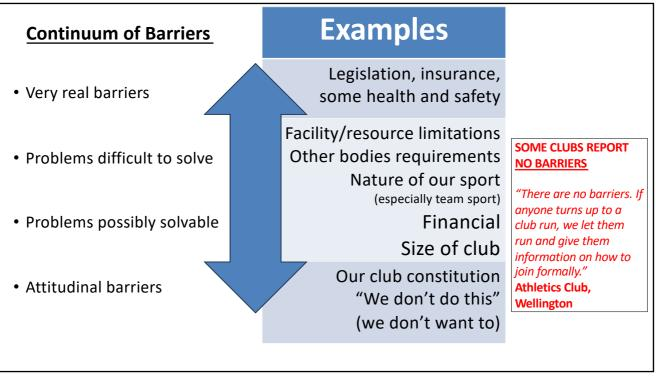
E.

Casual Option	
NEW ZEALAND 2023	54%
Auckland North	44%
Auckland West	56%
Auckland Central/East	57%
Auckland South	53%
Wellington	53%
Canterbury	51%
Southland	58%
Athletics	37%
Outdoor Bowls	74%
Cricket	50%
Football	56%
Golf	79%
Rugby	26%
Tennis	85%

% of Participants that	
are Casual	
NEW ZEALAND 2023	20%
Auckland North	21%
Auckland West	20%
Auckland Central/East	13%
Auckland South	23%
Wellington	21%
Canterbury	22%
Southland	44%
Athletics	36%
Outdoor Bowls	23%
Cricket	13%
Football	9%
Golf	35%
Rugby	36%
Tennis	12%











PART 5 DISCUSSION

(and for your club / sport moving forward)

What casual / Pay-to-Play models, systems are currently operating in your sport?

Are barriers to flexible delivery real, attitudinal or something else?



